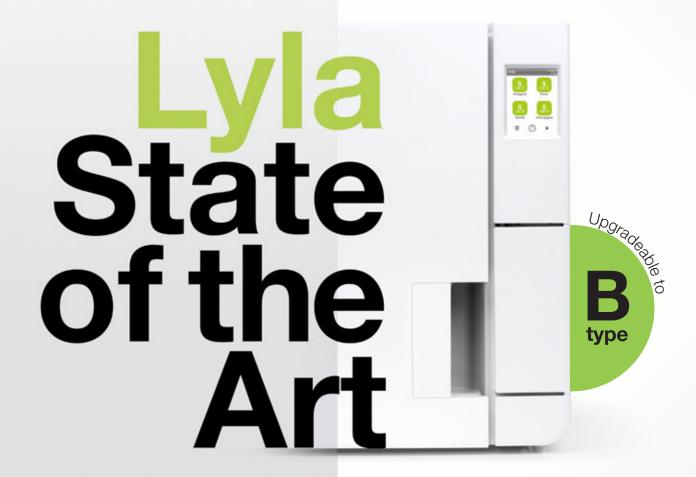
#whsterilization
f @ in >
aims.wh.com

Now at your dealer or **wh.com**







Significant for your needs **S type sterilizer**

Sterilization is deeply important in the reprocessing workflow of your dental instruments. That is why we aim for best standards: S type sterilization made by W&H is a safe and sustainable way to reprocess items, both wrapped and unwrapped. The Lyla sterilizer enormously facilitates daily activities thanks to fast cycles, effortless interaction, reduced maintenance and additional upgrade functions to fulfil your individual needs.



Reliable and safe sterilization to reduce the risk of infection.

 2

Discover

upgradeability


The Lyla sterilizer offers the best cycle time in its segment and impresses through its upgradeability. The Activation Code system provides Activation Codes that offer a tailored opportunity to enhance additional features that meet your practice needs and comply with future requirements. Effectively, for customising and upgrading your sterilizer.



Smart upgrades

From S to B:

Needs and requirements may change. Prepare yourself now with Lyla. With the Activation Code system, additional functions can be activated according to your needs. The "B cycle" feature upgrades Lyla simply and quick to a B type sterilizer according to EN 13060. Lyla will be a strong teammate to speed up your daily activities. Today and tomorrow. Convince yourself!



Super

fast cycle

The fastest cycles in Lyla's segment:

The different available cycles guarantee the possibility to sterilize several instrument types, including hollow bodies, both wrapped and unwrapped. The gentle cycle ensures the sterilization of sensitive items and porous load, such as surgical clothes.



Simplified

work processes

The Lyla colour touch screen has been selected and designed to make your daily work easier, faster and more efficient. Lyla also offers a comprehensive traceability system customised to your needs.



Secure

traceability

Label printer and barcode reader:


The label printer can be connected to the sterilizer for printing barcodes. In combination with the integrated data logger, it improves your traceability system. Thanks to the barcode reader you can scan labels into patient records – an easy tool to link cycle, sterilization package and patient.

Complete documentation:

The integrated built-in USB data logger ensures entire digital cycle documentation for legal protection.

Extended connectivity:

The W&H Steri App allows controlling and remote monitoring the sterilizer thanks to a Wi-Fi connection. Moreover, cycle history back-up automatically saved on smartphone ensures extra-safety.



Simple


operation

Ease of use:

The simplified menu structure ensures extraordinarily high operating comfort: you can quickly navigate to programs and settings using the 3.5" colour touch screen.

Time-saving maintenance:

The water tank cover can be easily removed without tools, thus manual water filling is simple with the integrated funnel. The smooth surface design and ergonomic shape enables easy cleaning and, thanks to modular feet, it fits in anywhere. Thanks to the high level of reliability, the service interval is set to 4,000 cycles or 5 years.



6

Smart

Activation Codes



Prepare yourself now: with the Activation Code system, additional functions can be activated to meet your changing practice needs and future requirements.



B cycle

The "B cycle" feature upgrades Lyla to B type sterilizer according to EN 13060.



Remote data storage

The "Remote data storage" feature is the ideal addition for the digital cycle documentation. It offers the possibility to save cycles directly on PC.




Traceability

The "Traceability" feature enables user identification and load release confirmation. Identification is secured by a PIN directly on the Lyla sterilizer and the W&H Steri App.



All in One

The "All in One" feature provides all benefits at once - and ultimately your sterilizer becomes an unattainable price-performance ratio.



Six steps to your customised sterilizer:

Step 1

Purchase the Activation Code of your choice by your local approved dental supplier.

Step 2

After receiving the related login code go to activation.wh.com

Step 3

Specify this code along with the serial number and model of your sterilizer.

Step 4

Your individual, secure Activation Code is generated.

Step 5

Enter this code in the menu of your sterilizer.

Step 6

The feature is available.

Appropriate

accessories

W&H offers a wide range of accessories to optimise your workflow. Minor extras lead to major results. Working in the practice is easier and your team saves time.



Reversible rack

The best rack for your load:

- for 6 trays or 3 cassettes
- for 3 large and 2 standard trays or 3 cassettes



Barcode scanner

This enables you to scan labels into patient files.



Sprin

Print out cycle protocols on thermal paper with 10-year paper warranty.



Barcode label printer

The label printer can be connected to the sterilizer to print barcodes. In combination with the integrated data logger, it improves your traceability system. The label printer is a quick and easy tool to link the sterilization cycle with patient files.



Multidem

Multidem supplies demineralized water for steam generation and can be used for many conventional sterilizers and other daily activities such as instrument rinsing. As a result, it ensures consistent and optimised performance, thereby extending the service life of your sterilizer.



Seal² and SealVal²

The W&H sealer creates a 12 mm wide seal in just two seconds with no risk of burning the sterilization package. The absolute hermetic and strong protection of the sterile goods from environmental influences guarantees continuing sterility.

Complete

reprocessing

Sterilization, hygiene and maintenance are increasingly important in the dental practice. W&H offers best practice hygiene protocols as a complete solution for reprocessing your instruments and handpieces.



Advanced Infection prevention

Management Solutions

aims.wh.com



Technical data

Lyla sterilization programs								
Sterilization cycle:	S Wrapped 134		S Prion 134		S Gentle 121	S Unwrapped 134		
Temperature:	134°C		134°C		121°C	134°C		
Holding time (minutes):	4'	18' 30''		20' 30''	4'			
Total cycle duration (minutes) including complete drying:	Automatic from	Typical load	Automatic from	Typical load	Automatic from	Automatic from	Typical load	
Lyla 17:	38'-45'	42'	52'–59'	56'	61'-64'	20'-26'	23'	
Lyla 22:	39'-46'	43'	53'-60'	57'	62'-66'	21'–27'	24'	
Max. load Lyla 17/22:	maximum 4 kg/typical 2 kg/maximum porous 0.5 kg max. 4 kg unwrapped							
Max. containers load:	maximum 4 kg					Not applicable		
Test cycles:	Bowie and Dick/Vacuum							
Item supplied with reversible rack, 3 aluminium trays, drain hose, tray holder, 8 GB USB stick, door opening tool, factory test								

Lyla		C ∈ C ∈ 0497 0051 2044860 10402E			
Series: Type:	Lyla 17 RIN-210	Lyla 22 RIN-210			
Chamber size:	17 I	22			
Power supply:	200-240 V AC; 50 Hz or 60 Hz; 10 A single phase				
Power consumption:	2.0–2.4 kW				
Overall dimension (w \times h \times d):	465 × 452 × 646 mm				
Weight (empty):	40 kg	42 kg			
Main/used water tanks:	4.8/4.8				
Working range:	7 to 10 cycles				
Usable space (w × h × d):	195 × 195 × 400 mm (1)				
Connection types:	1 USB port in the front (additional 1 in the rear as option), automatic water filling kit (optional)				

⁽¹⁾ Usable space is referred to standard rack configuration.

Lyla sterilizers were designed, certified and validated with the most stringent directives and standards:							
93/42/EEC	Medical Device Directive	IEC 61326-1	Electromagnetic compatibility				
2014/68/EU	Pressure equipment Directive	IEC 61010-1	Safety requirements sterilizer				
EN 13060	Small steam sterilizer	IEC 61010-2-040	Specific requirements for steam sterilizer				
IEC 61770	Electric appliances connected to the water mains	The sterilizer can be validated according to EN ISO 17665-1					

f +39 035-50 96 988 office.sterilization@wh.com wh.com